## LSO Lightbar Slim Linear

#### **PRODUCT DESCRIPTION**

Ketra low-voltage, full-spectrum linear luminaires with a small profile.

#### **FEATURES**

High Def Palette—covers a wide range of 16.7 million colors, including pastels, saturated colors and high CRI whites spanning from 1,400K to 10,000K.

**Dynamic Spectrum**—precisely tunes the amount of energy across the visible spectrum to produce Natural Light, Natural Dimming and Vibrancy.

**TruBeam**—produces uniform color across any available beam angle.

Color Lock—maintains your desired color point at a one-step MacAdam Ellipse across all Ketra product families and over each product's lifetime.

NOTE: Compatible in HomeWorks 21.6 or greater (HomeWorks QSX) and Athena systems.



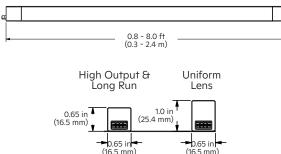
Matte White



Matte Black









#### SPECIFICATIONS<sup>1</sup>

Optical Performance		Dimensions				
CRI (Ra) <sup>2</sup> >90 (R9>90) from 2,700K to 5,000K  Lumen Maintenance <sup>2</sup> 50,000 hours to L70 @ 25°C Ambient		HW-LS0 Segment Length (Residential HomeWorks) Minimum length of 10.0 in (0.25 m) Maximum length of 8.0 ft (2.4 m)				
Color Point Maintenance <sup>2</sup>	One-step MacAdam Ellipse over product lifetime			Configurable lengths between max. length and min. length in 1.0 in (25.4 mm) increments		
Color Point Range	1400K - 10000K, Pastel and Saturated colors	CM-LSO Segment Length (Commercial Athena)	Only available in 1 4.0 ft (1.2 m), and	1.0 ft (0.3 m), 2.0 ft (0.6 m), 7.0 ft (2.1 m)		
Dimming Range	0.1-100%	Segment Width	0.65 in (16.5 mm)			
Environmental		Segment Height 0.65 in (16.5 mm) High Output & Long Run		High Output &		
Ambient Temperature Storage Temperature	0 to 40 °C (32 to 104 °F) (operating temp) -20 to 80 °C (-4 to 176 °F)	Electrical	1.0 in (25.4 mm) U	niform Lens		
Humidity	0 - 95%, Non-condensing	Power Consumption	Uniform Lens	5.45 W/ft		
Certification	UL, cUL, RoHS, FCC Class B, Title 24 [JA8]		High Output	5.45 W/ft		
Location	UL Damp Location, IP20, not for use in outdoor applications	Voltage	Long Run 17-21 V===	3.38 W/ft		
Mechanical		Max number of segments per X96 power feed, regardless of length	8 segments			
Mounting			Uniform Lens	15.0 ft (4.6 m)		
	screwed into the mounting surface, and the luminaire will snap onto it.	X96 power feed, regardless of the number of segments	High Output	15.0 ft (4.6 m)		
Bracket will not add to the overall width and height of the product.		Long Run	24.0 ft (7.3 m)			
Fixture Weight 0.22 lbs/ft (0.33 kg/m) Emergency Lighting		Emergency Lighting	Lightbar Slim Linear and X96 Controller cannot be used for emergency lighting applications			
Housing Material	Aluminum		even when using the LVS model LUT-SHUNT-A_TD. Consider other Ketra lighting sources for emergency lighting applications.			
Lens Material	UL F1 outdoor rating for UV and water contact PMMA					

<sup>&</sup>lt;sup>1</sup> All performance measurements taken with fixture stabilized at 25° C (77 °F) ambient, 100% power input, unless otherwise stated, within CCT range of 2700 - 5000 K.

 $<sup>^2\</sup>quad \text{Lumen maintenance values calculated in accordance to TM-21 procedures based on LM-80 compliant measurement data}.$ 



#### RESIDENTIAL ORDERING GUIDE

Please download this PDF to use the full functionality of the ordering guide. HW-LSO can only be used with HW-X96-X-J2.

HW-LS0 Ν Product Line Model Lens Finish Fixture Length **Product Line** Code **Finish** Code **Custom Ordering Option<sup>4</sup>** Residential HW-White WH - Also available to custom order in 1 in (25.4 mm) increments with straight and (HomeWorks compatible) Black BL flexible connectors - Minimum Length 10 in (254 mm) Lens Fixture Length - Maximum Length 96 in (2438 mm) Lm/ft Style Custom to the inch N Endcap Uniform Lens 1 250 **UL250** - Straight connectors for end-to-end High Output <sup>2</sup> 350 HO350 connections - Flexible connectors for corner or angled Long Run<sup>2</sup> LR200 200 connections - End connector cover to terminate the last product **COMMERCIAL ORDERING GUIDE** Please download this PDF to use the full functionality of the ordering guide. CM-LS0 can only be used with CM-X96-X-J2. Order code: \_

Product Line	Code
Commercial	CM-

LS<sub>0</sub>

Model

CM-

Product Line

(Athena compatible)

Lens		
Style	Lm/ft	
Uniform Lens <sup>1</sup>	250	UL250
High Output <sup>2</sup>	350	HO350
Long Run <sup>2</sup>	200	LR200

Finish	Code	
White	WH	
Black	BL	
Fixture Length		
12.0 in (304.8 mm) segment	12	
24.0 in (609.6 mm) segment	24	
48.0 in (1219.2 mm) segment	48	
84.0 in (2133.6 mm) segment	84	

Lens

## Endcap

Finish

- Straight connectors for end-to-end connections

Fixture Length

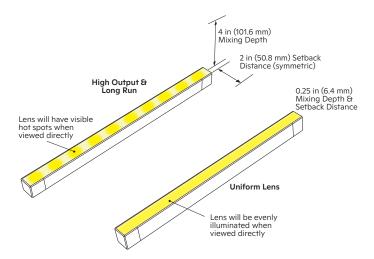
- End connector cover to terminate the last product

<sup>&</sup>lt;sup>1</sup> Use Uniform Lens style for illuminating reflective surfaces (e.g., polished granite) and line of direct sight applications.

<sup>&</sup>lt;sup>2</sup> Use Long Run or High Output style for applications where the light is hidden from view is acceptable.



#### **LUMINAIRE OPTIONS**



UNIFORM LENS		
Width x Height	0.65 × 1.0 in (16.5 × 25.4 mm)	
Lumen Output <sup>1</sup>	250 lm/ft	
Delivered Output (Light Transmission)	45 lm/W	
Power Consumption	5.45 W/ft	
Maximum Run Length per X96 Controller	15.0 ft (4.6 m)	

HIGH OUTPUT		LONG RUN		
Width x Height	0.65 × 0.65 in (16.5 × 16.5 mm)	Width x Height	0.65 × 0.65 in (16.5 × 16.5 mm)	
Lumen Output <sup>1</sup>	350 lm/ft	Lumen Output <sup>1</sup>	200 lm/ft	
Delivered Output (Light Transmission)	64 lm/W	Delivered Output (Light Transmission)	59 lm/W	
Power Consumption	5.45 W/ft	Power Consumption	3.38 W/ft	
Maximum Run Length per X96 Controller	15.0 ft (4.57 m)	Maximum Run Length per X96 Controller	24.0 ft (7.3 m)	

#### **ACCESSORIES**

4-conductor cable to connect runs that are greater than a foot apart. Power conductors must be 16 AWG (1.5  $\,mm^2)$ 

Athena Controller & Power Supply

Residential HomeWorks Controller & Power Supply

LSO Adapter Pair (includes 1 Type A Adapter + 1 Type B Adapter) available in black finish only <sup>3</sup>

4-Conductor Cable, non-plenum rated

4-Conductor Cable, plenum rated

QSH-CBLP-M-500, QSH-CBL-M-500 Total max. cable length 50 ft (15.24 m)

CM-X96-X-J2<sup>2</sup>

HW-X96-X-J2<sup>2</sup>

UN-LSO-ADPT-1

QSH-CBL-M-500

QSH-CBLP-M-500


<sup>&</sup>lt;sup>1</sup> Lumen measurement complies with IES LM-79-08 testing procedures.

<sup>&</sup>lt;sup>2</sup> X96-X-J2 is the second generation X96 Controller and compatible with all LSO Lightbar Slim High Output and Long Run configurations, and required for Uniform Lens configurations.


<sup>&</sup>lt;sup>3</sup> HW-X96-X-J2 is delivered with one Type A Adapter to connect to first LSO luminaire. For luminaires farther than two flex connections (12 in [25.4 mm]) apart, UN-LSO-ADPT-1 must be ordered so that the wire can be routed between the luminaires. Each CM-LSO ships with (1) UN-LS-ADPT-1.



#### **EXAMPLE RESIDENTIAL HOMEWORKS DIAGRAM**



### **EXAMPLE COMMERCIAL ATHENA DIAGRAM**



**Note:** Each CM-LS0 segment is shipped with UN-LS0-ADPT-1 adapter pair.

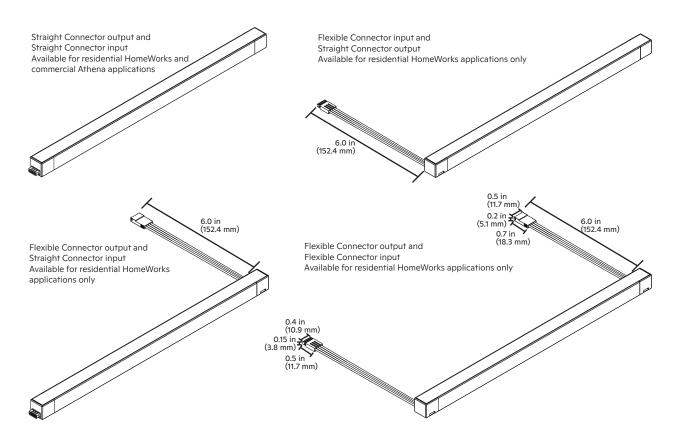


#### LSO LIGHTBAR SLIM LINEAR

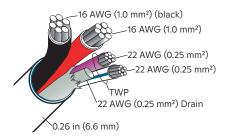
### **ACCESSORIES (cont.)**

#### **END CAP CONFIGURATIONS**

Flexible connector length is 6 in (152.4 mm) long



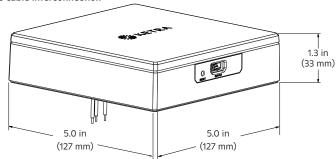
#### CABLE QSH-CBL-M-500



- Four conductors:
- Common 16 AWG (1.5 mm<sup>2</sup>)
- Power 16 AWG (1.5 mm<sup>2</sup>)
- MUX Data 22 AWG (0.5  $mm^2$ )
- MUX Data 22 AWG (0.5 mm²)
- Total outer jacket diameter: 0.26 in (6.6 mm)
- Another 4-conductor cable with similar specification can be used
- For complete cable specifications, see P/N 369597 at www.lutron.com
- For plenum applications, QSH-CBLP-M-500 can be used (see P/N 369596 at www.lutron.com). Due to decreased wire gauge of the power conductors in this cable, total maximum cable length is 30 ft (9.1 m)

#### **CONTROLLER & POWER SUPPLY**

CM-X96-X-J2 & HW-X96-X-J2 (see controller datasheet) HW-X96-X-J2 ships with one (1) Type A Adapter for first luminaire to cable interconnection



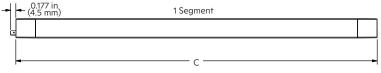
**Important Note:** The X96 (Ketra wireless controller) and the N3 satellite are not interchangeable. The N3 satellite cannot be used with an LSO, and an X96 cannot be used with a G2, L3I or L4R.



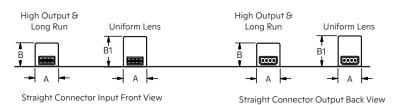
## LSO LIGHTBAR SLIM LINEAR

#### **PRODUCT DIMENSIONS**

#### LIGHTBAR SLIM LINEAR

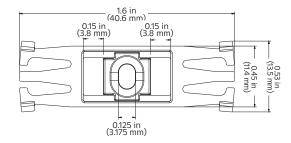


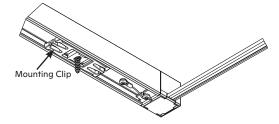
Side View (Luminaire Only)



Example Fixture Length	А	B High Output & Long Run	B1 Uniform Lens	С
		in (mm)		
10 (254)	0.65 (16.51)	0.65 (16.51)	1 (25.40)	10.0 (254)
24 (610)	0.65 (16.51)	0.65 (16.51)	1 (25.40)	24.0 (610)
96 (2438)	0.65 (16.51)	0.65 (16.51)	1 (25.40)	96.0 (2438)

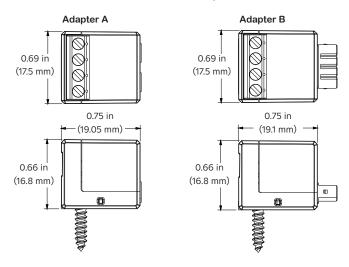
#### MOUNTING CLIP





Bottom View of Flex Connecter

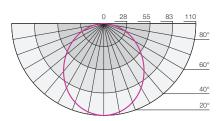
#### UN-LSO-ADPT-1 ADAPTER PAIRS (AVAILABLE IN BLACK FINISH ONLY)





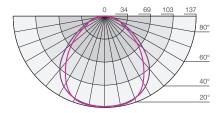
#### PHOTOMETRIC DATA<sup>1</sup>

#### **UNIFORM LENS**



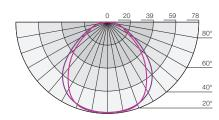
Foot-candles		Beam Dia.
448	0.5 ft	1.30 ft
112	1 ft	2.60 ft
28	2 ft	5.22 ft
12	3 ft	7.81 ft
7	4 ft	10.43 ft
	Distance From Light	

#### HIGH OUTPUT



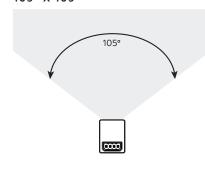
Foot-candles		Beam Dia
548	0.5 ft	1.09 ft  1.30 f
137	1 ft	2.18 ft   2.60 f
34	2 ft	4.36 ft   5.22 f
15	3 ft	6.56 ft   7.81f
9	4 ft	8.73 ft   10.43 f

#### LONG RUN

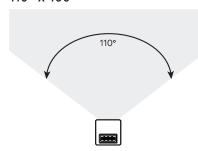


Foot-candles		Beam Dia.
312	0.5 ft	1.09 ft  1.30 ft
78	1 ft	2.18 ft   2.60 ft
20	2 ft	4.36 ft   5.22 ft
9	3 ft	6.56 ft   7.81ft
5	4 ft	8.73 ft   10.43 ft
	Distance From Light	

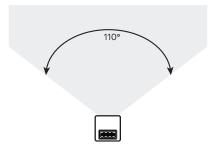
## UNIFORM LENS BEAM ANGLE 105° X 105°



## HIGH OUTPUT BEAM ANGLE 110° X 100°




## LONG RUN BEAM ANGLE 110° X 100°

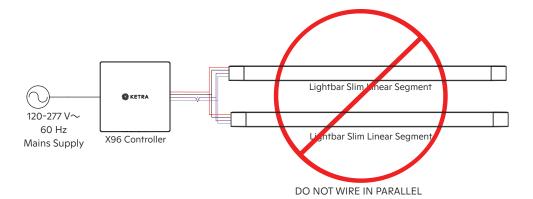


<sup>1</sup> All performance measurements taken with fixture stabilized at 25° C (77°F) ambient, 100% power input, unless otherwise stated, within CCT range of 2700 - 5000 K.

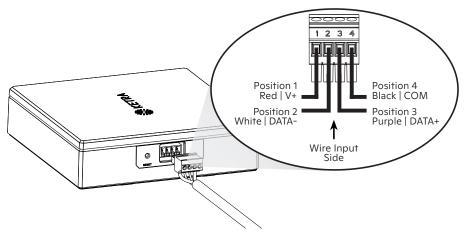


## WIRING DIAGRAMS





### **CONNECTIONS**

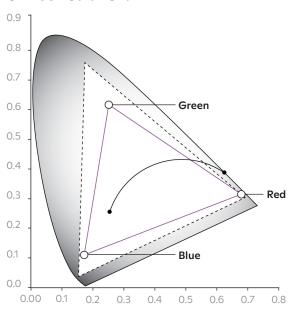


Note: Only accepts up to 16 AWG (1.5 mm²). 16 AWG (1.5 mm²) power conductors required for wire run length of 50 ft (15.2 m).



#### **WIDE GAMUT**

#### CIE 1931 Color Chart



Ketra's Lightbar Slim Linear can easily be commissioned into Lutron HomeWorks or Athena systems. The product can reproduce any color point within the triangle shaped gamut indicated in the chart to the left. With Ketra's Color Lock technology, the color point is maintained to an accuracy of one-step MacAdam Ellipse over the lifetime warranty of the product and across operating temperature range.

- Color Lock—Color point is maintained to an accuracy of one-step MacAdam Ellipse over the lifetime warranty of the product and across operating temperature range.
- ---- Expanded Gamut—Color calibration is relaxed such that each product produces the most saturated color it is capable of.

## **LSO General Specifications**

**Color Point Maintenance:** Employs closed loop optical and thermal feedback capable of maintaining color point accuracy at a one-step MacAdam ellipse over product lifetime.

**Wireless Capability:** LSO communicates via a wired protocol to X96 controller. X96 controller shall have an integrated wireless control on board.

**Color Rendering Index (CRI):** Capable of CRI greater than 90 at any point along the Black Body Curve from 2,700K to 5,000K.

Single Source Multi-Dye Modular Emitter/LED Module Design: Employ a single source multi-dye modular emitter/LED module consisting of both monochromatic and phosphor converted blue LED dye.

**LED Estimated Useful Life:** Minimum of 50,000 hours at 70 percent lumen maintenance, calculated based on IES LM-80 test data.

**Warranty:** Ketra's light source is warrantied to be free from material defects in material and workmanship for five (5) years or 25,000 hours from date of shipment, whichever is less.

# Lighting System Capable of the Following Dynamic Functionality:

- Automatically mimicking natural daylight by shifting Correlated Color Temperature (CCT) and intensity based on time-of-day.
- 2. Shifting from high CCT at high intensity to low CCT at low intensity, mimicking dimming curve of an incandescent lamp.
- Changing intensity while maintaining full color spectrum or CCT.
- 4. Changing full color spectrum or CCT while maintaining intensity.

**Spectral Power Distribution Manipulation:** Light system capable of manipulating the Spectral Power Distribution (SPD) by automatically adjusting distributions of color intensity, also known as vibrancy, while maintaining the same Correlated Color Temperature (CCT).

**Dimming Range:** Dimmable from 100 to 0.1 percent measured luminous flux.

**Color Point Range:** Single light source capable of producing 16.7 million colors and whites from 1,400K to 10,000K Correlated Color Temperature (CCT).

The Ketra logo, Ketra, KetraNet, HomeWorks, Athena, and Clear Connect are trademarks or registered trademarks of Lutron Electronics Co., Inc. in the US and/or other countries.