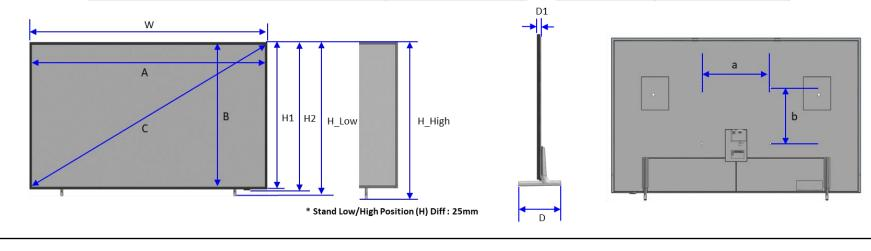


*Dimensions in millimeters (+ / - 0.1 mm)

LS03FA Set Dimension

	43"	50"	55"	65"	
SET(With stand) (W * H_Low (H_High) * D)	969.5*566.9(591.9)*196.8	1124.1*679.2(704.2)*227.8	1237.9*743.4(768.4)*227.8	1456.8*868.9(893.9)*260.9	
SET(Without stand) (W * H1(H2) * D1)	969.5*557.8(562.9)*24.9	1124.1*644.9(649.9)*24.9	1237.9*708.8(713.9)*24.9	1456.8*831.9(837.0)*24.9	
* Front Opening Area (A * B * C)	944.6*532.8*1084.5	1099.2*619.8*1261.9	1213.0*683.8*1392.5	1431.9*806.9*1643.6	
Wall Mount (VESA) (a * b)	200*200	200*200	200*200	400*300	
Packing Out (W * H * D)	1087*677*165	1251*775*174	1405*846*185	1614*950*191	
Net Weight (With stand) Kg	8.9	12.2	17.3	22.8	
Net Weight (Without stand) Kg	8.6	11.8	16.9	22.4	
Gross Weight Kg	15.5	20.9	27.2	34.5	



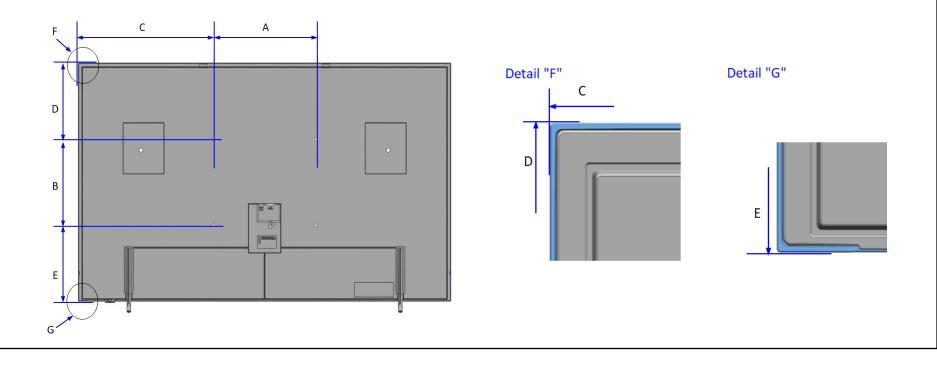
SAMSUNG IS NOT RESPONSIBLE FOR INACCURACIES. FOR CRITICAL INSTALLATIONS, IT IS STRONGLY RECOMMENDED TO CONFIRMI ALL MEASURES BY USING AN ACTUAL SAMPLE MODEL INTENDED FOR A SPECIFIC INSTALLATION.



*Dimensions in millimeters (+ / - 0.1 mm)

LS03FA Cover and Rear-View Dimensions

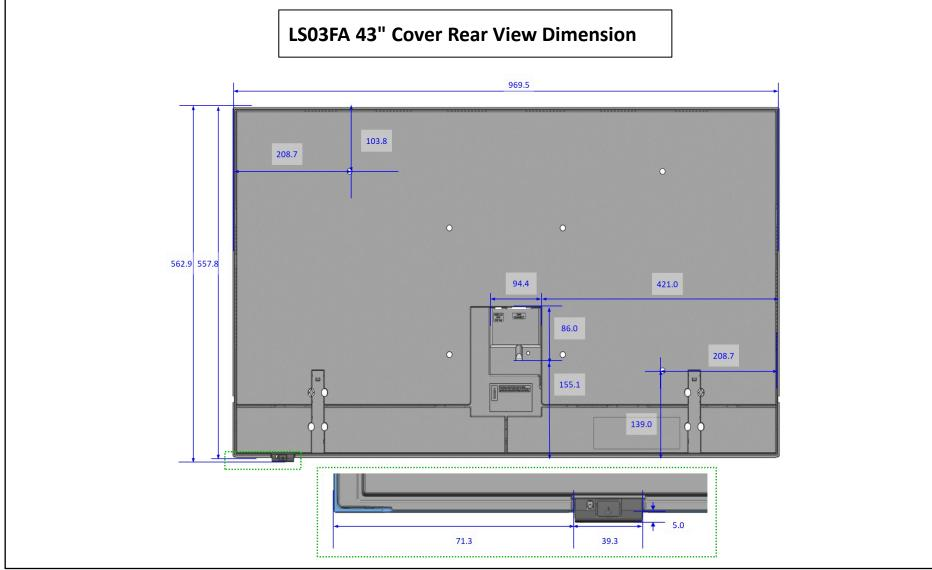
	LS03FA						
	43" 50"		55"	65"			
WALL MOUNT(AXB)	200*200	200*200	200*200	400*300			
С	384.7	462.1	518.9	528.4			
D	193.2	210.3	242.2	267.2			
E	164.6	234.6	266.6	264.7			



SAMSUNG IS NOT RESPONSIBLE FOR INACCURACIES. FOR CRITICAL INSTALLATIONS, IT IS STRONGLY RECOMMENDED TO CONFIRMI ALL MEASURES BY USING AN ACTUAL SAMPLE MODEL INTENDED FOR A SPECIFIC INSTALLATION.



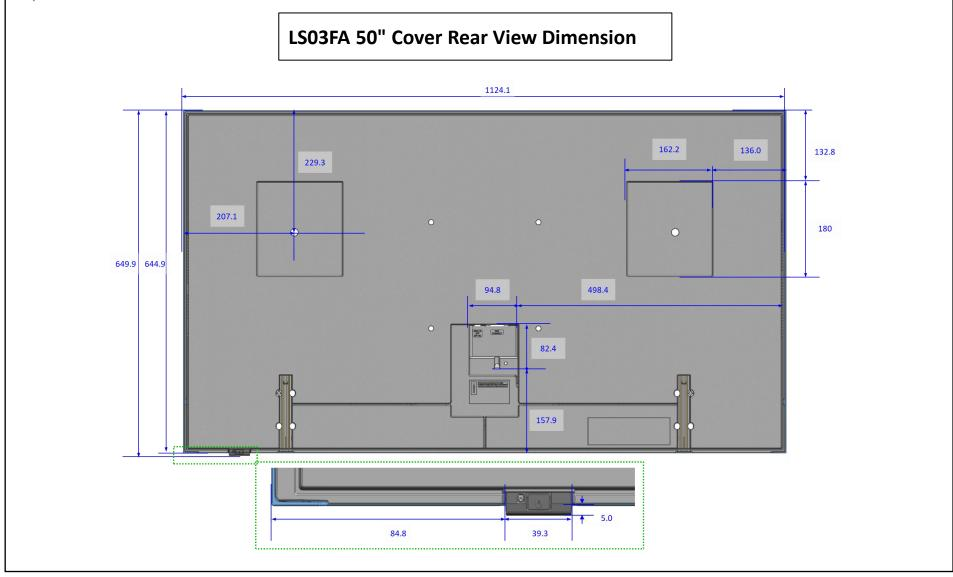
*Dimensions in millimeters (+ / - 0.1 mm)



SAMSUNG IS NOT RESPONSIBLE FOR INACCURACIES. FOR CRITICAL INSTALLATIONS, IT IS STRONGLY RECOMMENDED TO CONFIRMI ALL MEASURES BY USING AN ACTUAL SAMPLE MODEL INTENDED FOR A SPECIFIC INSTALLATION.



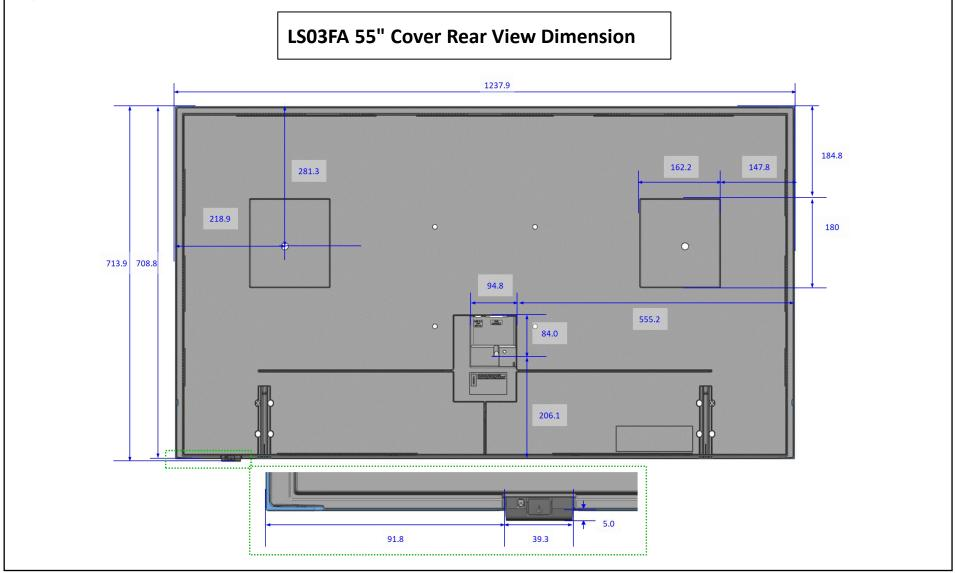
*Dimensions in millimeters (+ / - 0.1 mm)



SAMSUNG IS NOT RESPONSIBLE FOR INACCURACIES. FOR CRITICAL INSTALLATIONS, IT IS STRONGLY RECOMMENDED TO CONFIRMI ALL MEASURES BY USING AN ACTUAL SAMPLE MODEL INTENDED FOR A SPECIFIC INSTALLATION.



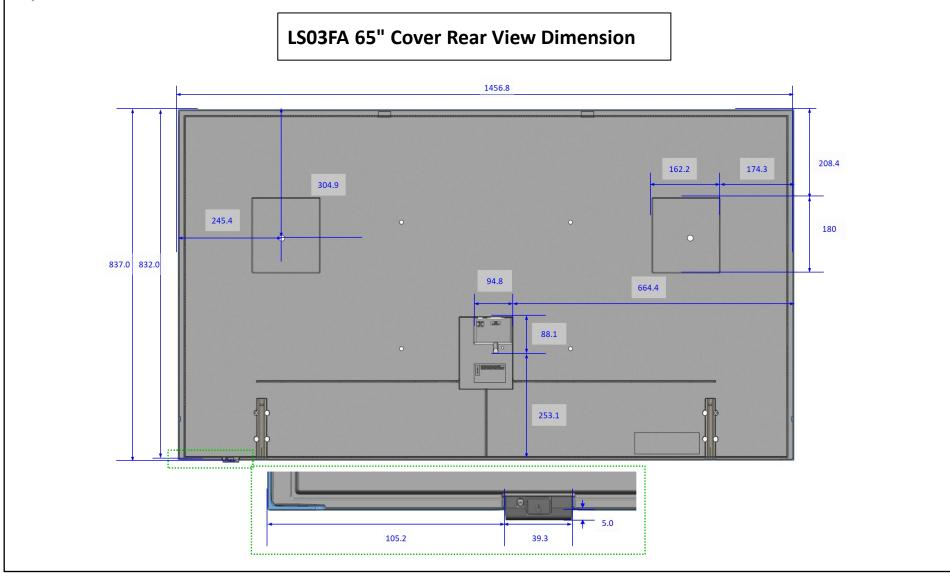
*Dimensions in millimeters (+ / - 0.1 mm)



SAMSUNG IS NOT RESPONSIBLE FOR INACCURACIES. FOR CRITICAL INSTALLATIONS, IT IS STRONGLY RECOMMENDED TO CONFIRMI ALL MEASURES BY USING AN ACTUAL SAMPLE MODEL INTENDED FOR A SPECIFIC INSTALLATION.



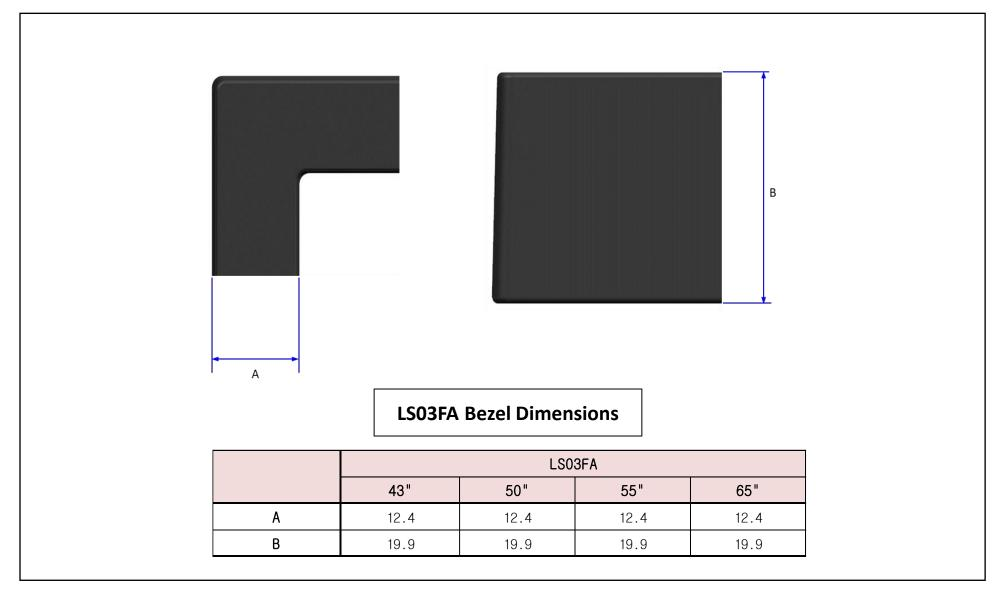
*Dimensions in millimeters (+ / - 0.1 mm)



SAMSUNG IS NOT RESPONSIBLE FOR INACCURACIES. FOR CRITICAL INSTALLATIONS, IT IS STRONGLY RECOMMENDED TO CONFIRMI ALL MEASURES BY USING AN ACTUAL SAMPLE MODEL INTENDED FOR A SPECIFIC INSTALLATION.



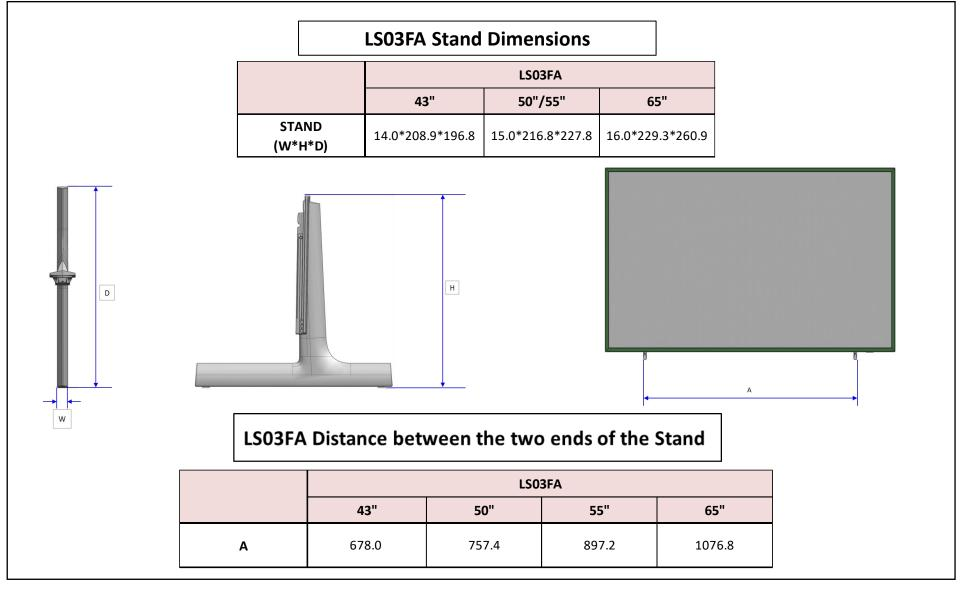
*Dimensions in millimeters (+ / - 0.1 mm)



SAMSUNG IS NOT RESPONSIBLE FOR INACCURACIES. FOR CRITICAL INSTALLATIONS, IT IS STRONGLY RECOMMENDED TO CONFIRMI ALL MEASURES BY USING AN ACTUAL SAMPLE MODEL INTENDED FOR A SPECIFIC INSTALLATION.



*Dimensions in millimeters (+ / - 0.1 mm)




SAMSUNG

SAMSUNG IS NOT RESPONSIBLE FOR INACCURACIES. FOR CRITICAL INSTALLATIONS, IT IS STRONGLY RECOMMENDED TO CONFIRM ALL MEASUREMENTS USING THE SPECIFIC TV TO BE INSTALLED.



*Dimensions in millimeters (+ / - 0.1 mm)

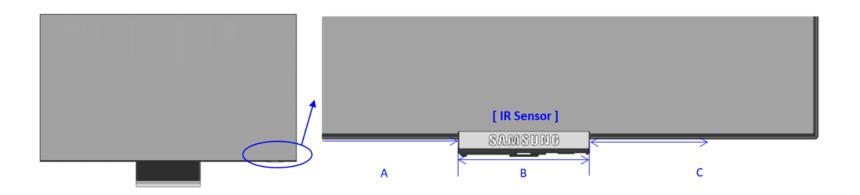




QN80F

*Dimensions in millimeters (+ / - 0.1 mm)





Product Series	Corios	Carias	ltere	Sensor	DIMENSION		
	Inch	Item	Position	А	В	С	
	Frame	65	QN65LS03FAFXZA	Right	1312.3	39.3	105.2
		55	QN55LS03FAFXZA	Right	1106.8	39.3	91.8
		50	QN50LS03FAFXZA	Right	1000	39.3	84.8
		43	QN43LS03FAFXZA	Right	858.9	39.3	71.3